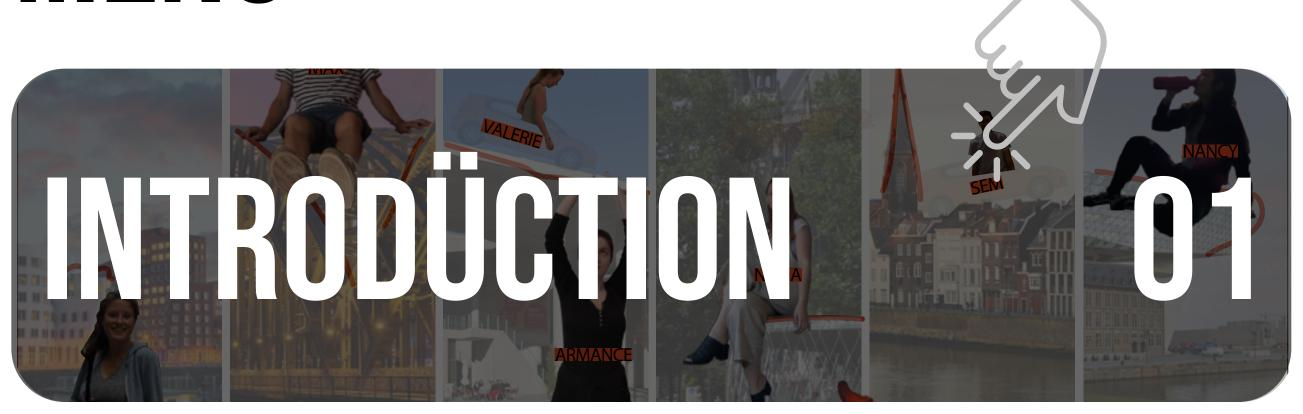
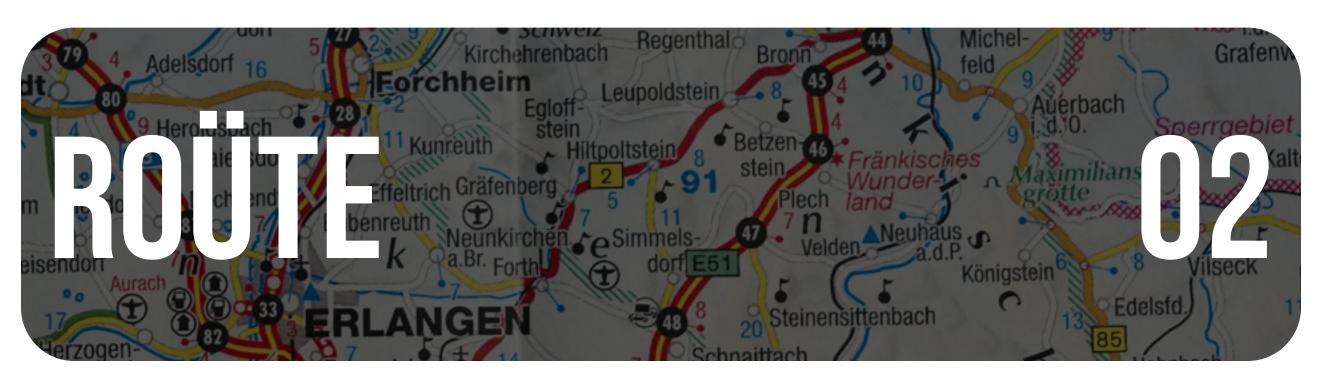


# RALLU 126

# MENÜ

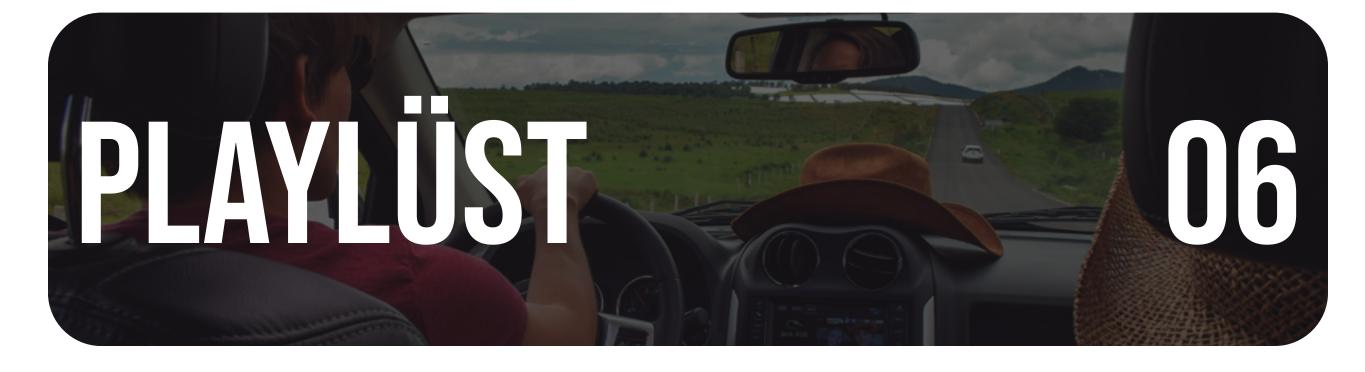












# INTRODUCTION



# HOW DOES THIS WORK?

Welcome to our digital Rally guide. This booklet is fully optimized for your smartphone, so you don't have to print it.

#### Navigator

We've made this booklet interactive so you can easily find your way around. At the top of each page you will find the navigator. Here you can see which page you are on and by pressing the menu button you can always go back to the main menu. You can try it out here if you like.



If you are in the main menu, you can also navigate to the different chapters by simply clicking on them.

- This button will lead you to Google Maps.
- This button will lead you to the **website** of the sight or accomodation.

P.S. people who are not very handy with technology can also just scroll through the document.



## RALLY-COMMITTEE

We, the Rally Committee of Stylos 126, present to you a guide that you and your friends can use to go on the perfect rally adventure. The route presented in this guide will take you on a journey through The Netherlands, Germany and Belgium along the theme **Welle oder Winkel.** (which means something like curvy or edgy)

Along the way you can choose to visit a number of different sites and do different activities in and around the cities on the route. For all the different cities along the route you will also find a number of different accommodation options. For the real adventurers we picked out some campsites but you can also find a number of hostel options for the ones who like to sleep in a bed. Finally, we won't leave you hungry and we have listed a number of nice and cheap places to eat near the different cities. Altogether, with the help of this guide, your rally adventure can not go wrong. Except when your car breaks down.















## SUSTAINABILITY

To make this year's Rally more sustainable we have chosen to create a route that has a maximum of 800 kilometers. In addition, we want to introduce you to an electric car rental that is called Sixt. Sixt is one of the cheapest but most reliable car rental places. Be smart and rent an electric car, this will not only save you money but will make sure you have zero emissions during your road trip.



You can use the Chargemap to locate a charging station when you need a recharge.




# 






# DESTINATIONS










MAASTRICHT 05

ANTWERP 06



This German city close to the border of Holland is a very popular destination for tourists. The most popular area is called 'Altstadt' which means the oldest part of Düsseldorf. Although it's called this way, most of the buildings are a rebuilt version of the old versions that existed before WWII. A big part of the city has been destroyed during the war. In Altstadt there are a few museums, nice shoppingstreets and also bars etc. It's the roaring center of the city. There are a lot of nice things to do in the city, but we will get back to that!





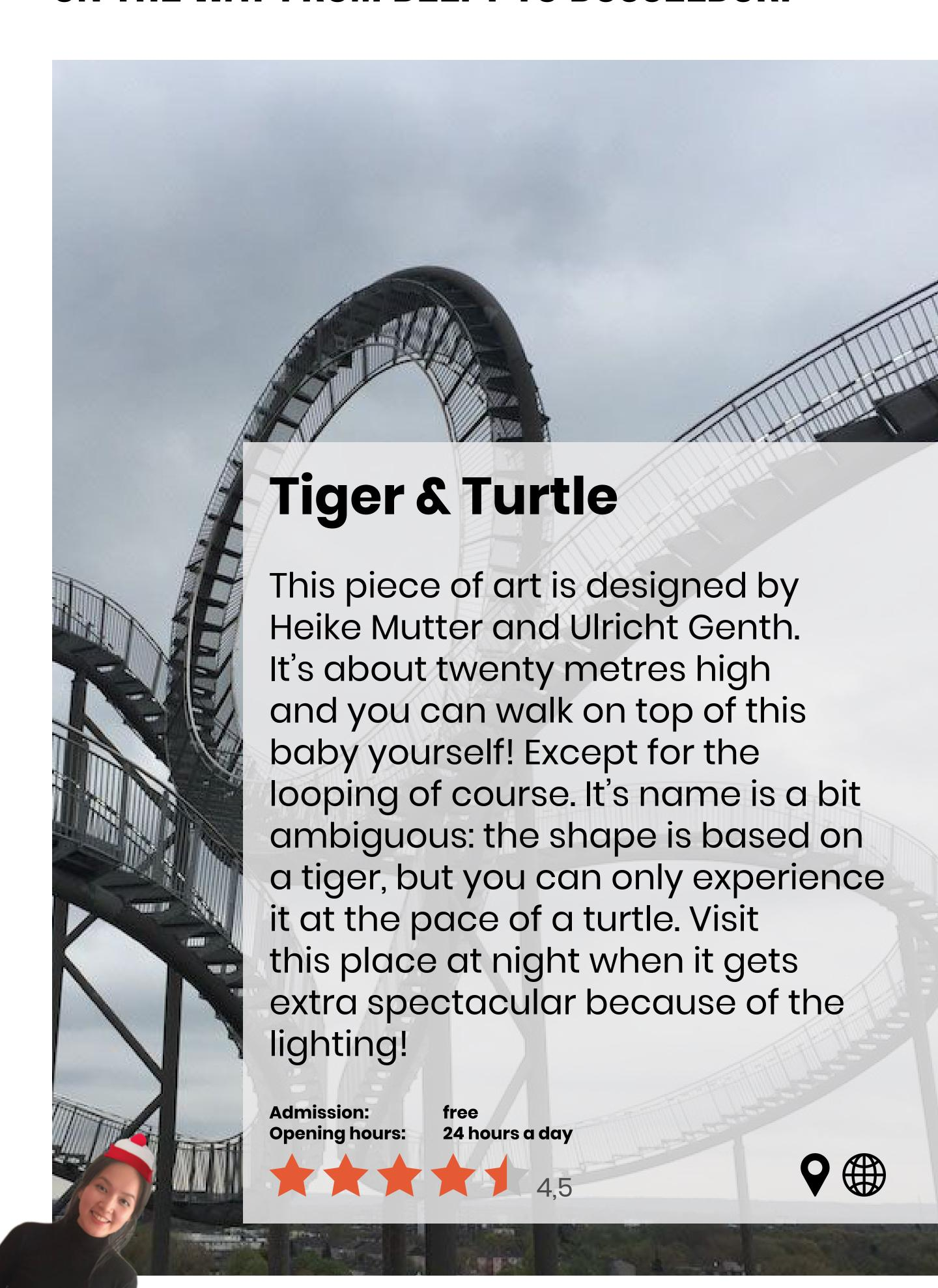






# SIGHTS

### ON THE WAY FROM DELFT TO DÜSSELDORF






### Königsallee

This exclusive street in Düsseldorf is a must see! The 'Kö' is a place where people can buy luxurious and exclusive things. The street is packed with fancy hotels, boutiques and you'll also find the Düssel there: the river which the city is named after. It's the most visited street in Germany and it's about one kilometer long! Because of this Allee Düsseldorf counts as one of the most elegant shopping metropolises.









### Kö Bogen

This office and retail complex is a very spectacular architectural must see. The building connects the city's central park and historic commercial center. It's a dynamic attraction in the heart of the city. It consists of two structures separated by a passageway and joined at the top by a two-story bridge. Plantings have also been added to the facade which makes sure there's plenty shadow. This public passageway connects the commercial area around the Königsallee with the Hofgarten.









### FOOD

### Spatz up



Need a quick lunch that also keeps you going the rest of the day? This place is not too expensive and they serve typical Zwabische Spätzle.

#### The Paris Club



Nice place where you can go for a drink but they also offer some tasty food. It's situated on the 16th floor which offers a nice view of the city.

## DRINKS

### Kaffeehandwerk Flingern



Craving a coffee? This is the best coffee in town so make sure you grab one!

### **Bar Fifty Nine**



Tired after a long day of walking? This is a great place to relax! Grab a nice cocktail here and enjoy the local life of Düsseldorf.




## CITY CHALLENGE

#### Time to take some pictures!

Team up and make sure you can cross these pictures of your list:

- 'Pushing' the Rheinturm (Tower of Pisa style)
- Pretending you're rich at the gucci store (Königsallee 40)
- A picture of all three of the Gehry Buildings
- A sunset picture of tiger & turtle
- Dipping a finger in the Düssel
- Drinking a beer at brewery Schumacher
- Hugging a statue at Hofgarten
- Trying on the worst pyjamas at Primark
- Waving from the middle of the Bastionsbrücke

The team that takes all nine of the pictures first wins!





# HOSTEL

#### **BLK Hostel**





Hostel in the city center of Düsseldorf. € 39 for a two person room with a shared bathroom.

### CAMPING

### Rheincamping Meerbusch Breitbach & Brix GbR






Situated a little out of Düsseldorf located at the side of the Rhine. € 28,40 for two persons with a tent.



Cologne (Keulen) offers a mix of sights in very different styles. It could be stated that it is not the prettiest city of Germany, especially not from the perspective of an architecture student, yet we chose to make this city part of our Rally. Not only for its famous gothic Dom, but also because of the interesting museums and other cultural activities.

To continue in the theme of 'Welle oder Winkel' we selected some things to visit or just pass by when you are visiting this ugly or lets call it 'aesthetically interesting' city.









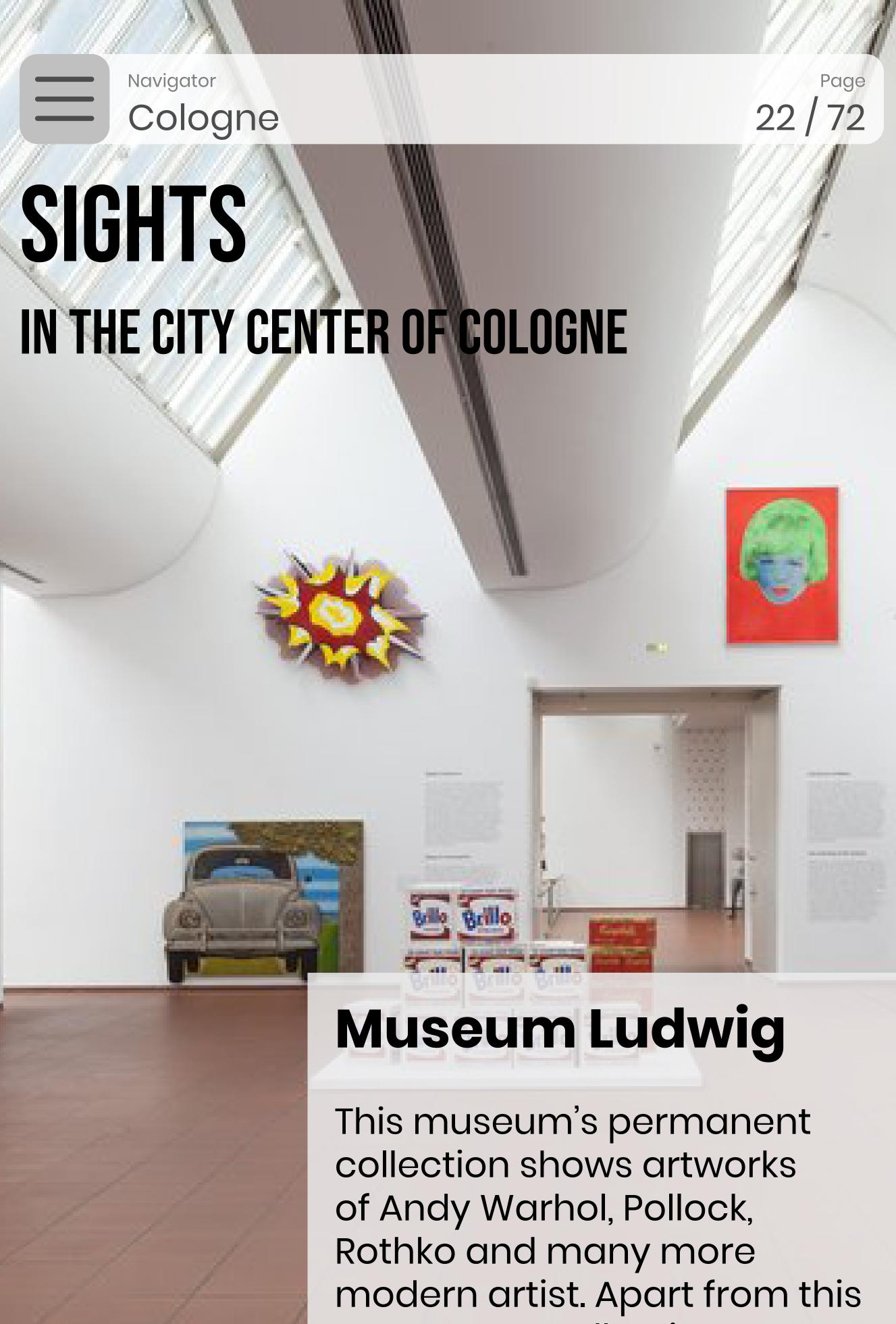


# SIGHTS

### ON THE WAY FROM DÜSSELDORF TO COLOGNE







permanent collection you can also take a look at the interesting photography or contemporary art collection.

**Admission: Opening hours:** 

€ 7,50 for students Tuesday - Sunday: 10:00 - 18:00













#### **Botanischer Garten**

Enjoy the (hopefully) beautiful weather in this aesthetically pleasant botanical garden You can experience a diversity of 13.000 species for free.

**Opening hours:** 

All weekdays from 8:00 till dusk





#### Kölner Dom

And of course we can't forget the Cologne Cathedral, one of the most famous gothic cathedrals in Europe. It's spires reach 157m which makes it the largest twin-spired cathedral in the world, WOW. Disclaimer: It's also one of the most visited landmarks in Germany so you won't be the only one there.

**Opening hours:** 

Monday - Saturday: 10:00 - 20:00

Sunday: 08:00 - 20:00











### FOOD

#### Bei Oma Kleinmann





Famous schnitzel restaurant in Cologne. Recommended to make a reservation.

#### **Gaststätte Wirtz**





German food for a small price.

### DRINKS

### Papa Joe's Jazz Lokal





Experience the unmistakably original atmosphere of traditional jazz.

#### Seiberts






Cocktailbar located in a historic mansion in the center of Cologne.




# CITY CHALLENGE

#### **Imitation game!**

Try to find the places where these tourists took there picture and try to copy their pose. You can send your results to us if you want.









# HOSTELS

### Hostel Die Wohngemeinschaft





25 min walk to Cologne Cathedral. Park your car in Parkplatz Köln Rudolfplatz.

### a&o Hostel Köln Hauptbahnhof





7 min walk to Cologne Cathedral. Park your car in Eintrachtstraße 40

## CAMPINGS

### Camping Berger





On the bank of the river Rhein. Nearby supermarkets: Aldi & Lidl Rodenkircher.

### Camping Heider Bergsee






Situated a little further away from the city at the side of a lake.

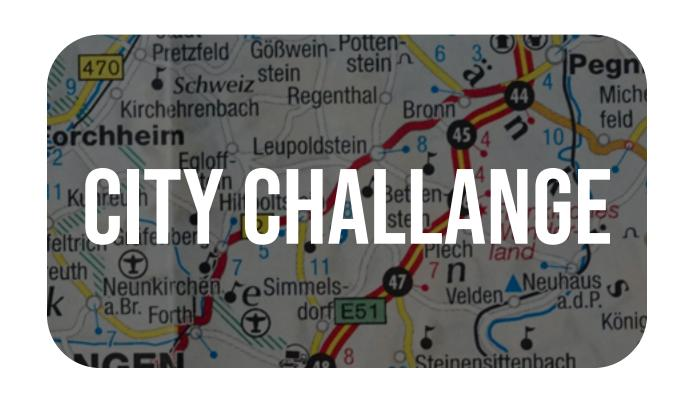
Neaby supermarket: Rewe Brühl.



Bonn is located on the Middle Rhine about 24 km from Cologne. Founded in the 1st century BC as a Roman settlement, Bonn is one of Germany's oldest cities. From 1949 to 1990, it was the capital of West Germany, and still served as the seat of the government after the reunification of Germany until 1999. Bonn is therefore a city with a rich History and has the culture of a nation's capital with it's various architectural building styles and museums. For sure worth a visit!











# SIGHTS

#### TO VISIT



# Kunstmuseum & Bundeskunsthalle

This fine art museum is dedicated to 20th-century art with the focus on Rhenish Expressionism and post-war German art which can be described as colourful impressionism. The building of the museum has a modern design which conveys a feeling of openness and features eyetriggering staircases. If you have spare time, you can take a look at the Bundeskunsthalle, which is an exhibition center on world-beating temporary shows in the fields of art, science, technology and commerce, as well as congresses, concerts, cinema screenings and annual festivals.

Admission: Opening hours:

€ 7,50 for students
Tuesday - Sunday: 11:00 - 18:00
Wednesday: 11:00 - 21:00











# SIGHTS

#### TO PASS BY



# Bonn Minster & the Münsterplatz

This roman catholic church lies in front of the biggest square of Bonn, which features a Beethoven statue and is known for its Bonn-Fest in autumn and Christmas market.







#### Beethoven-haus

As the name implies, this is the house where Beethoven was born in 1770. He spent his childhood and teenage years there.











# Poppelsdorf Palace & Botanical garden

You can stroll through this peaceful garden while admiring this neoclassical building.






#### **Altes Rathaus**

The old Town Hall for Rococo style lovers.









#### **Alter Zoll**

Old city walls with nice view on the Rhine.







### The Ahr valley

This regional parc lies 30 min by car south from the city center. It is characterized by vineyards on the south-facing slopes and a picturesque rocky landscape, carved out by the river. Ideal for hiking!





## FOOD

#### Frau Kreuzberg





For a fancy breakfast or coffee break with cake (vegetarian options proposed)

### Biergarten Alter Zoll





Restaurant/cafe where you can taste one of the best traditional curry worst in town! From the terrace, which is shadowed by a huge chestnut tree, you can enjoy your meal while having a idyllic view on the Rhine.

#### EisLabor





Ice-cream time!

## DRINKS

#### **Bar Pinte**






A real student-type bar with 'Bouwpub prices'




## CITY CHALLENGE

#### Let's do some maths!

Count the steps of the epic staircase in the Kunstmuseum and in Schloss Drachenburg, and do a little maths! Add both numbers, multiply by the number of people you are and subtract by the number of beers your travel group had in total. Send your calculation to us if you want.

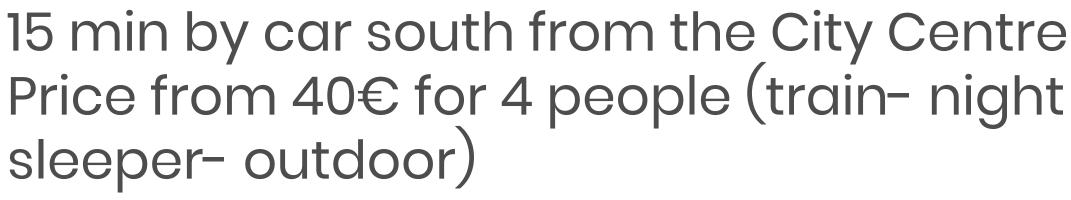




# HOSTELS

## Basecamp Young Hostel Bonn





This hostel is a gathering of 13 vintage caravans, two sleeper trains, four Airstreams and many more oddities which can be your room for the night. Spending the night there is an experience by itself!

# CAMPINGS

# Camping im Siebengebirge






Located at the west-side of the Rhine: by car, 30 min from the city center and 15 min from Schloss Drachenburg.

25€ for four persons with a tent.




Aachen is located in the state North Rhine-Westphalia of Germany and adjoins the Dutch border. The city developed from a Roman settlement and spa. Logically, the name Aachen originally comes from the Latin word Aqua, referring to the springs. There is a very big technical education institute in Aachen, the RWTH Aachen University, which has a big architecture faculty. The most important sights in the city have historical value, like the cathedral and the Rathaus. While visiting, you can not forget to try the local specialty Aachener Printen. It's a form of gingerbread that is sweetened with syrup.

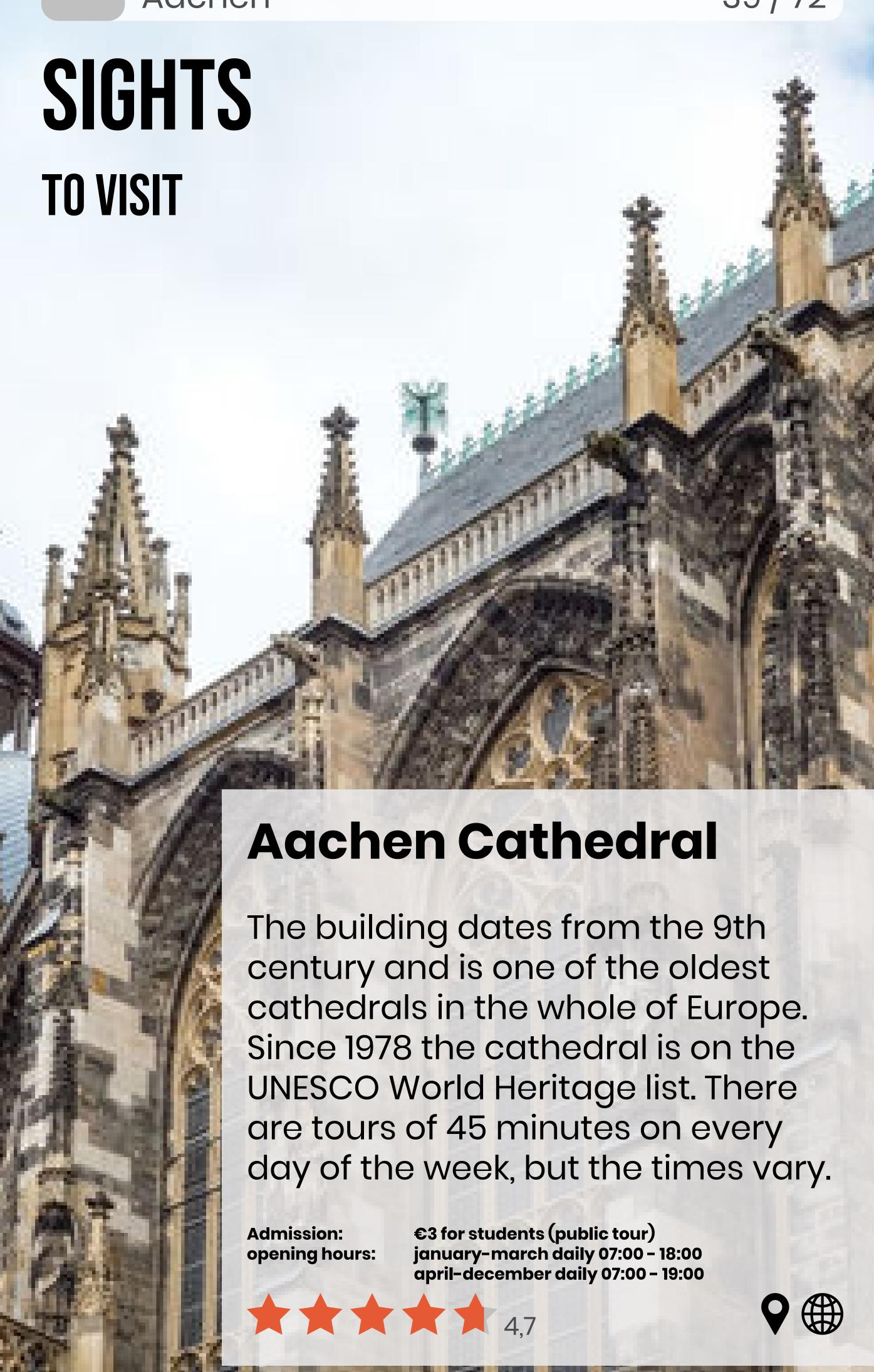














#### **Aachen Rathaus**

The Town Hall of Aachen, a building in the Gothic style from the 14th century. This building is a stop on the Route Charlemagne, a tour program with historical sights of Aachen. You can check this out this route if you are interested in the history of the city. The building can be visited every day and during the weekend there are guided tours.

Entrance fee: opening hours:

Access is free for 21 and under, €6 for adults Daily 10:00 – 18:00











#### Elisenbrunnen

This neoclassical building from the 19th century is very nice to see when you're in the center. The building is currently closed due to the Covid-19 measures. The thermal water of the city can be tasted here by visitors.

entrance fee: opening hours:

free Daily 10:00 - 17:30







# Archaeological Pavilion/kadawittfeldarchitektur

This pavilion is built around an archeological site. The ruins show a lot of different periods through history, which is why this building is also part of the Route Charlemagne. Architecturally it is a very interesting structure, definitely worth visiting.

entrance fee: opening hours:


free

Monday - Friday 10:00 - 18:00 Saturday - Sunday 10:00 - 14:00









# FOOD

#### Pfannenzauber





This culture restaurant shows art of different artists from Aachen. They serve vegan and vegetarian dishes. €8-€15 for a main dish.

#### Macaroni





This Italian restaurant is located very close to the cathedral. Their menu consists traditional Italian dishes. €10-€25 for main dish.

# DRINKS

#### Domkeller





Quite a popular place for students. They serve a great selection of beers. On the weekends there is live music.

#### Café & Bar zuhause






The vintage sofas and plants make the bar very cosy and homey. Sometimes there are special events, like movie screening, live music and comedy acts. The service is also very friendly.



# CITY CHALLENGE

- Discover the streetart hidden within Bürgerpark and capture it.
- 2. Visit all the sights along Route Charlemagne.
- 3. Find the grave of Charles the Great.
- 4. Take a picture of yourself with das Bahkauv.
- 5. Determine the shape of the Bahnhofplatz (central station square).





# HOSTELS

#### **Hostel Aachen**





18 minute walk to central station. Parkingspot if requested.

## a&o Aachen Hauptbahnhof





3 minute walk to central station. You can park your car for a fee.

Ca. €10 p.p. for shared room, ca. €17 for 2-person room, €35 for 1-person room.

# CAMPINGS

## Camping Hoeve de Gastmolen





2 person 1 tent: HS €18 // LS €17

2 person 1 tent 1 vehicle + socket: HS €24 // LS €18 6,6 km from center Aachen.

## Natur bewegt Dich






Situated 35,9 km from center Aachen in the beautiful nature close to national park Eifel. Tentfield €5–€7,50 per night per tent. Sockets and sanitairy facilities present.



Maastricht is the capital of the Dutch province of Limburg and is located along the river Maas. The name Maastricht comes from the combination of the Latin words Mosa and Trajectum, together meaning "passage through the Maas". Maastricht is one of the oldest cities of the Netherlands. However, the city never got any official city right, but rather became a city spread over the centuries. In 1229 the city got permission to build its city walls. The city has had an eventful history, resulting in loads of historical buildings and artistic treasures in churches and museums. The city got international recognition through the Agreement of Maastricht in 1992, solidifying the creation of the European Union. Nowadays, the city of Maastricht is viewed by the Dutch people as a sort of foreign place, because of the city's location close to the Belgian and German border.









# SIGHTS TOWISIT



### St. Servaasbasiliek

The Sint-Servaas Basilica is a church in the city center of Maastricht. The church is perfectly located between the three most popular squares of Maastricht: The Vrijthof, The Keizer Karelplein and The Henric van Veldekeplein. It is believed that the church was built on the grave of Sint Servaas, the first verified bisschop of the Netherlands. It is also believed that the Sint-Servaas is the oldest existing church in the Netherlands. The church is build as a three-aisled cross basilica in Romanesque style using coal sandstone and marl. The basilica has been a national monument since 1990 and the cloisters and treasure room are opened to the public daily.











# Maastricht Underground

Through the ages a labyrinth of more than 20.000 tunnels has grown underneath the city of Maastricht. These tunnels originate from the extraction of marl, an important building material. Inside the caves and tunnels you can still find writings and drawings that have been left in the marl through the centuries. You can take a guided tour through the northern caves and explore these writings and drawings yourself.

Tour Northern Caves € 7,50 per person.













#### Bonnefantenmuseum

The Bonnefantenmuseum is a museum for visual arts, most famous for its collection of medieval sculptures, paintings from the south of the Netherlands and contemporary art. The current building was designed by the Italian architect Aldo Rossi. With its rocket shaped, 28 meter high tower places along the Maas, the museum is a modern landmark in Maastricht. But despite the postmodern feel of the tower, the museum still gives of a classical vibe.

Student price € 7,00 per person








#### Fort St. Pieter

This fortress built on the northern side of the Sint-Pieter Hill in 1701. Until 1867 the fortress was part of the fortifications of Maastricht and served a military function. Nowadays, the fortress is a national monument and a famous tourist attraction.



€ 7,50 per person.









# FOOD & DRINKS

#### Vers





Healthy, pure, honest, cosy, passion, season bound, enthusiast and customer friendly. This place has a large variety in soups, salads, juices and smoothies and also loads of vegan, vegetarian and gluten free options. They strive to be as environmentally friendly as possible.

#### Piano B





Piano B has the best pizza's in and around Maastricht. All their pizza are made fresh and are baked in wooden pizza ovens.

## De Preuverij






Cosy city pub which is very popular with the students and inhabitants of Maastricht. They have a simple, but delicious menu and a large variety of drinks.

#### The Salad Bar





The Salad Bar was founded in 2014 by a group of Health Sciences students. It is the first salad and juice bar of Maastricht. They offer refreshing juices, salad meals, wraps, sandwiches, superfood yoghurts and much more.



# CITY CHALLENGE

#### The tour of the three squares.

Plot a route that goes along the Vrijthof, the Onze Lieve Vrouweplein and the Markt. Try to carry out as many assignments along the way as possible.

- 1. At the Vrijthof, pretend to be André Rieu make a video of at least 10 seconds.
- 2. Find a bookshop on the route and find a book about cars take a photo with it.
- 3. Take a photo on the stairs in front of the town hall with at least 3 strangers.
- 4. Pass by the Zara take a picture in the ugliest outfit.
- 5. Find a souvenir shop take a picture with the strangest souvenir (preferably rally related).
- 6. Relax, it's holiday have a drink at the Onze Lieve Vrouweplein
- 7. Choose a bridge that crosses the Maas who can run to the other side the quickest?
- 8. Find a red car on the route.
- 9. Take a picture with a living statue. (If you can't find one, look for a real statue).
- 10. Take a picture with as many real Limburgers as possible.



# HOSTELS

### The Green Elephant





€ 18,00 for a dorm room per person per night.

# CAMPINGS

# Camping de Oosterdriessen





€ 49,30 per 6 persons per night.

## Camping 't Geuldal





€ 35,00 per 6 persons per night.

## Camping de Gele Anemoon






€ 7,40 per person per night



Antwerp is the biggest city of Flanders and it is the most important port city of Belgium. Despite having many historical travails and severe WWII bombing, Antwerp has retained an intriguing medieval heart with lots of cafés in the lanes, a riverside fortress, and an extraordinary cathedral. Nowadays Antwerpen is known for its vibrant fashion, entertainment scene, along with its impressive architectural and cultural contrasts. There is always something to see and experience.











# SIGHTS

## **TO VISIT**

#### Havenhuis

The impressive Port House is a monumental design by the renowned architectural firm Zaha Hadid Architects. The lower part used to be a fire station. During the renovation, this beautiful fire station was preserved and on top a striking and contemporary superstructure in the shape of a diamond has been built. It is a metaphor for the port of the 21st century: a port with a rich past, which is ready for the future. Get a guided tour in the building and learn everything about the design and past and future of the port of Antwerp.

Tour fee: Tour hours:

€ 10

Tuesday 18:30, first Saturday of the month 11:00







Page **55 / 72** 

# SIGHTS TO PASS BY

# Parkbrug

Het Eilandje and Park Spoor
Noord are two urban landscapes
with different functions and
characters. The Parkbrug provides
a connection on foot or by bicycle
between these two landscapes.
Walking across the bridge is a
wonderful experience. A pattern of
openings, the texture and structure
of the bridge give the feeling of
walking through a space. Sun
and light will create a play of light
and shadow during the day. At
night, the bridge will light up the
neighborhood like a lantern.













Hot spot for entrepreneurs and urban farmers who feed the heart of Antwerp with creativity and culinary experiments. It is a great business site with, among other things, nice bars and a city garden of two thousand square meters on the roof of the warehouses of PAKT. The city garden is not for free access, but there a plenty events, guided tours and workshops organized!

**Opening hours:** 

**Check website for events** 









## Campus Mutsaard

Campus Mutsaard is home to the Royal Academy of Fine Arts and the Faculty of Design Sciences. With free access you can walk on campus, visit the buildings and get an insight into the work of the architecture and visual arts students.



## Techno club Ampere

Ampere is a cultural and creative event space geared towards young people and located in the heart of Antwerp. It is a place where workshops are organized to support young people's creative passions and to teach them new skills, for example, DJ-ing and photography. Nevertheless it is also a nightclub with techno music. Big names from all over the world, local tech talents, new concepts, good ambience all in a durable, sustainable jacket.

**Opening hours:** 

**Check website for events** 









# FOOD

#### Pick and Mex





Enjoy the mexican cuisine in this delicious and fast kitchen with student proof prices.

# BARS

#### **Cafe Korsakov**



Korsakov is known as one of the coziest cafes in the city. The interior consists of second-hand materials and original pieces.

#### Cafe Cabron



Cabron is the place to go if you want live music and a great ambiance, a cafe with fair prices, and where everybody feels welcome.

#### **Bar De Muze**







A pleasant cafe where you can listen to live jazz with a drink in the evening. The decor is cozy and the service is very friendly.



# CITY CHALLENGE

Time to draw some sketches!

Make a quick sketch of every place you visit in Antwerpen. At the end you are supposed to have a collection of sketches that showcase your journey.

Send this to us and the one who has the coolest storyline gets a free beer at the bouwpub after the pandemic.





# HOSTELS

## **Antwerp City Hostel**





Set in a monumental building on the Grote Markt. Best location to discover the city.

## Antwerp backpackers Hostel





Winner of best hostel 2019. Owned by former backpackers and the most sociable and affordable hostel in Antwerp.

# CAMPINGS

# Campina strand





Situated in the middle of the Kempen. Along the central ponds you will find your place of rest. Caravan/Tent (Per day): € 8

## Camping Floreal Het Veen





Only a 20 minute drive from Antwerpen. There are kilometers of walking and cycling routes along the banks, through the heath or in the forest, there is something for everyone.

# AMUSEMENT



# ON THE ROAD

## The Singing Game

Connect song lyrics for a fun sing-along game The Rules:

- One person starts singing a song.
- Using a lyric from the song, the next person has to connect it with another song.
- It continues on until somebody messes up the lyrics or is stumped.

#### Example:

"I kissed a girl and I..."

"...Really, really, really like you..."

"...Doing that thing you do, breaking my heart into a million...".

## The Alphabet Roadgame

This is an alternative way to play the classic alphabet game.

#### The Rules:

- Make 2 teams.
- You are trying to find words in alphabetical order.
- You can only use words from things you see outside the car.
- You play as a team and you cannot say two words in a row.
- You win as a team when you get from A to Z.



## Regional Food Master

Collect the most regional snacks between the start and finish of your road trip.

#### The rules:


- Make 2 teams.
- At each gas station you stop at, your team has to find a local snack created within the region the stop is located.
- You can only get one food item per gas station, and the two teams have to get a different snack: first come, first served!
- Whoever has the most snacks by your destination wins.

## The Counting Game

See how high you can collectively count without any order.

#### The rules:

- Somebody random begins with the number one.
- Another person follows at random with the next number.
- If two people say the same number at the same time, you start over.
- If there is more than a five-second pause, you start over.
- You are trying to get to the number 20.



# AT THE CAMPING

### Beer game

Minimum 6 players

Equipment needed: 6 beer bottles (or other easy to grasp items).

N.B.: There must be the same number of beer bottles as players.

#### Form 2 teams.

A large designated area is needed. At each end, a 'prison' is made, from a football goal or an area marked by two stumps. On each end line, 'treasures' – 3 beer bottles – are spread out evenly along the whole line. Each team has one half of the field and attacks towards its opponents' end line. When the game starts players may cross the center line into their opponents' territory and try to capture a piece of treasure to bring back to their treasure haul As soon as they cross the center line, players may be tagged and thus made prisoners. Prisoners are escorted to prison by their captor and must go quietly. Captors may not tag again until the prisoner has been incarcerated. Any player who gets to the opposite end line without being tagged may either take one piece of treasure to their own backline or release one prisoner by tagging. As soon as the treasure or prisoner is touched the player is invulnerable and may walk back safely to their area with treasure or prisoner.



The game is won when one team has all the treasure in play along its own backline.

After game: Drink the beer and when the bottles are all empty, play bowling with a ball and the bottles as bowling pins!

## Categories

Minimum 2 players.

Equipment needed: pen and paper.

a drink	sth you	sth seen	sth an	a german
	brought on	today	architect	word
	the rally	-	needs	

Each player copies the category-list below (Feel free to add categories!). To pick a letter, one of the players says the alphabet in his/her head and another tells when to stop. The goal is to fill in the category-list with a word starting with the picked letter. When one person has filled in all the columns, the game ends and everyone compare their answers.

For each correct answer which no one else has, you get 2 points. For each correct answer which occurs several times among the players, you get 1 point. You can repeat this mini game as often as you want. At the end, the player with the most points wins.

## Other game ideas

werewolves, card games, ball games... or just chilling is just fine too!



# Where is Rally?

Another corona-proof game could be hide and seek. We as a committee already started hiding ourselfs in this booklet. Can you find us all?



# DICTIONARU



#### German Words

#### Backpfeifengesicht (slap face)

Backpfeifengesicht describes someone who you feel needs a slap in the face. You may want to be careful if and when you use this one: it's best used among good friends unless you're wanting to cause tension!

#### Kuddelmuddel (muddled mess)

Kuddelmuddel describes mess, chaos, or hodgepodge arrangements or scenes. Clever alternatives which mean the same include Tohuwabohu, Wirrwarr, Mischmasch, and Kladderadatsch.

# Kummerspeck (gaining weight from comfort eating)

This one refers to the weight one might gain after a bad relationship break up. This may be one of the strangest literal German/English translations there is.

#### Treppenwitz (staircase joke)

If the best line, joke, or comeback always occurs to you after speaking to someone who needed to hear it, that's Treppenwitz. It's usually a snappy comeback that comes to your mind on the way out of the door, after you've finished speaking.



#### Schnapsidee

This is a quirky German word that means, "schnaps idea" or "booze idea". It's often used to indicate an idea so incredibly stupid or pointless that it's originator must be slightly (or very) inebriated. It's generally used to refer to any idea that seems foolish, stupid or improbable.

#### Verschlimmbesserung

If you tried to comfort yourself with icecream and it fell on the ground, it can only be described as Verschlimmbesserung. While this German word doesn't have a simple literal translation, it describes an attempt at improving a bad or hopeless situation, but this attempt only makes things worse.

## German Sayings

My hair stands up to the mountain Mir stehen die Haare zu Berge I've got goosebumps

You have a bird Du hast doch einen Vogel You are crazy

Now we have the salad Nun haben wir den Salat Well, here we have what we deserve

Lid down, monkey dead Klapp zu, Affe tot That's it

# PLAYLUST



